# Stable performance at a high level

### NORDICPAPER

Nordic Paper interim report Q3 2024

Anita Sjölander, CEO Niclas Eriksson, CFO Henrik Essén, Head of IR

# Stable performance at a high level

- Market demand was healthy in the quarter.
- Net sales up 2% to SEK 1,100m (1,077m), highest ever for a third quarter. Excluding currency effects, the increase was 4%.
- Sales prices increased in the quarter to a level 3% higher than Q3 2023.
- EBITDA at SEK 106m (108m), corresponding to a margin of 9.6% (10.0%).
- Net debt/EBITDA at 1.4 (0.9).



### Net sales and EBITDA on same levels as in Q3 2023



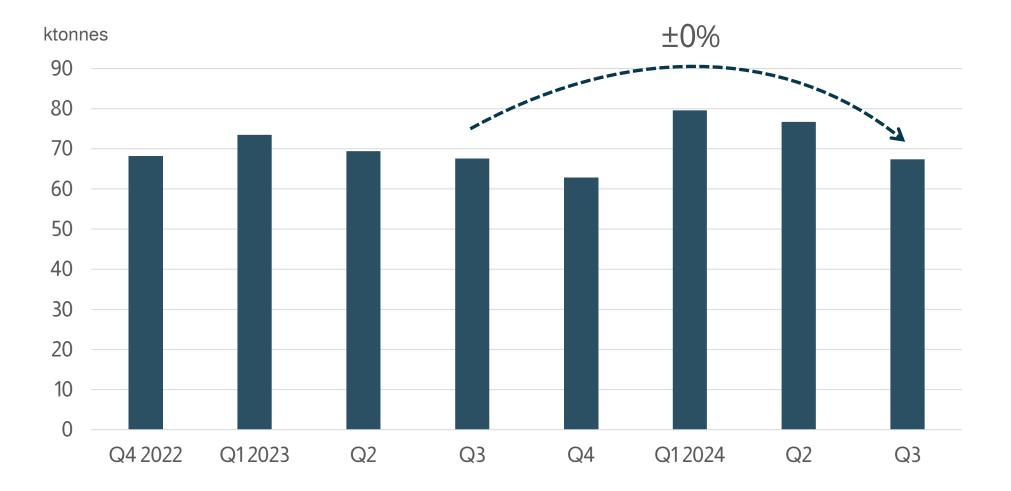
Net sales SEK 1,100m

**NORDIC**PAPER

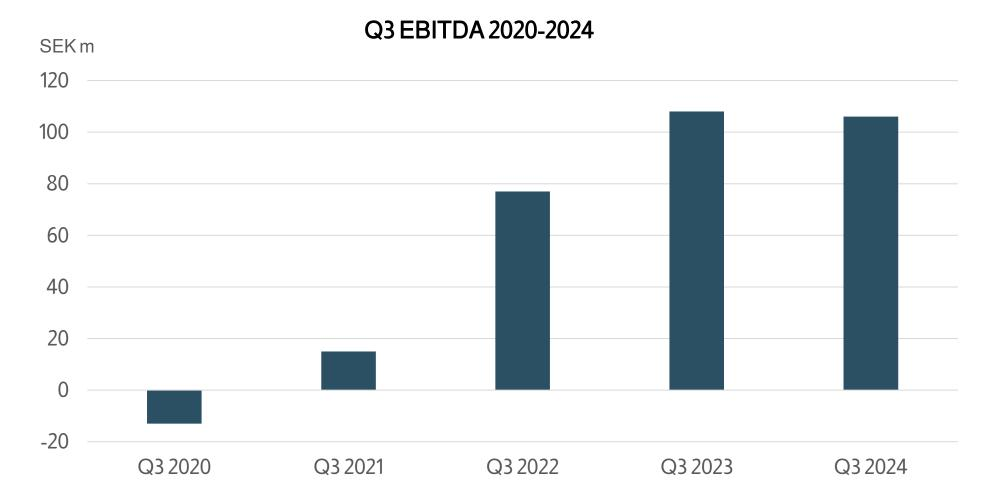
- EBITDA SEK 106m
- EBITDA margin 9.6%



#### Same sales volumes as Q3 2023



### Q3 EBITDA performance significantly increased over last years



NORDICPAPER )

# Kraft Paper impacted by high cost for maintenance stop

- ✓ Net sales SEK 566m, an increase by 4% compared to Q3 2023.
- Increased sales prices compensated in full for slightly higher raw material prices.
- Costs related to maintenance stop in Bäckhammar higher than last year.
- ✓ EBITDA at SEK 26m corresponding to a margin of 4.5%.

#### NORDICPAPER )



#### Kraft Paper net sales and EBITDA

# Strong performance in Natural Greaseproof

- ✓ Net sales increased by 2% to SEK 548m.
- ✓ Sales prices 3% up compared to Q3 2023 and sales volumes increased by 4%.
- ✓ In total unchanged raw material prices compared to Q3 2023.
- ✓ EBITDA increased to SEK 78m and EBITDA margin at 14.2%.

#### Natural Greaseproof net sales and EBITDA



#### NORDICPAPER )

# Nordic Paper business in Japan

- Very long relationships with customers

   converting greaseproof papers into cooking paper and baking cups.
- High quality demands, visual appearance equally important as greaseproof and strength properties.
- End customers request for PFAS-free food contact paper increasingly important also in Japan.





### Q3 - Stable development for net sales

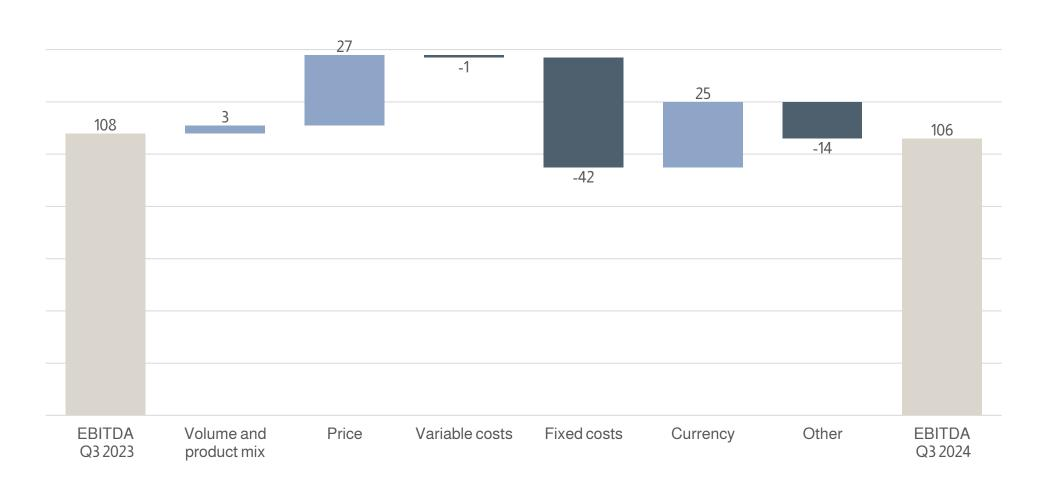
Net sales bridge Q3 2024



# Q3 - Higher product prices and currency effects offset higher costs

SEKm

EBITDA bridge Q3 2024



**NORDIC**PAPER

# YTD - Higher volumes offset lower product prices



Net sales bridge YTD 2024

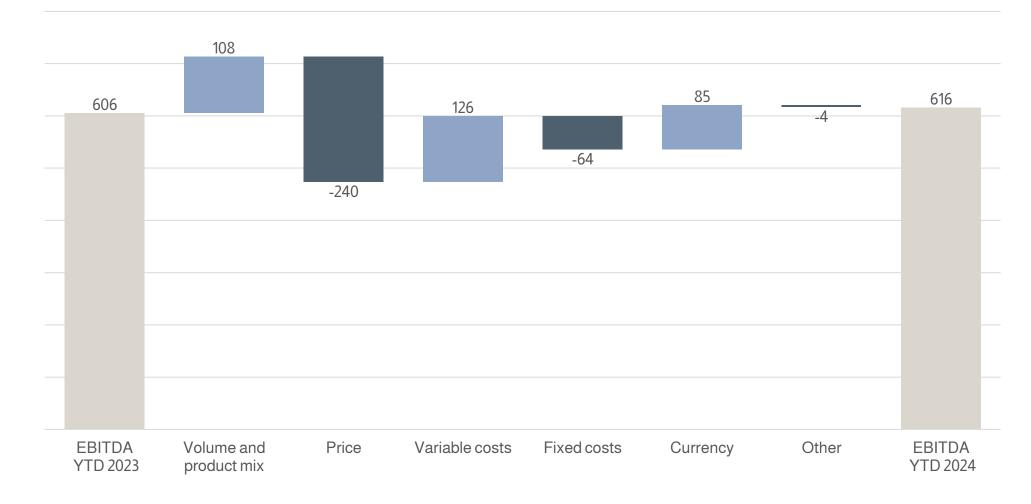


# YTD - Higher volumes and lower variable costs offset lower prices

SEKm

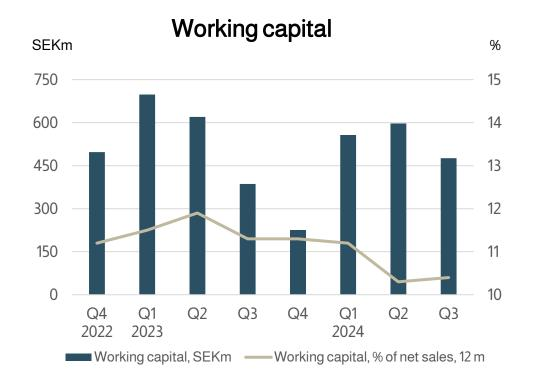
EBITDA bridge YTD 2024

NORDICPAPER)

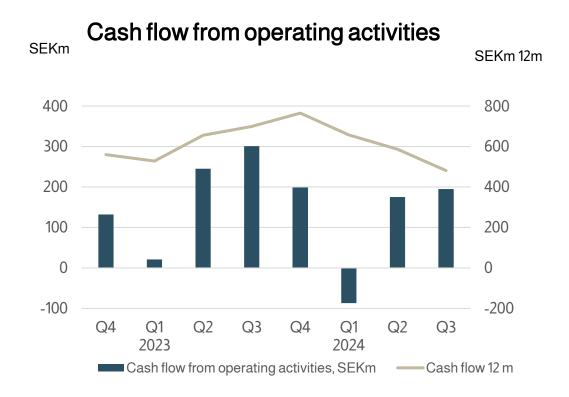


### Normal development in working capital



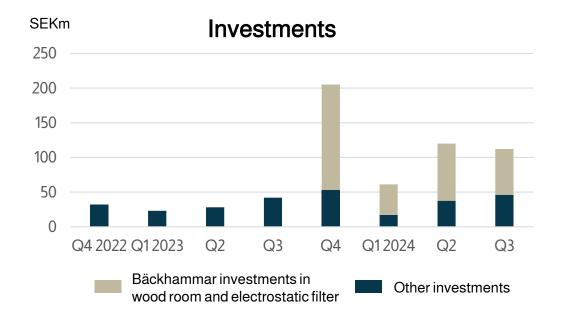


 Working capital amounted to SEK 476m (386m). In Q3 we normally reduce inventory of finished goods and decrease of working capital



 Cash flow from operating activities of SEK 195m (301m).

# Bäckhammar investment proceeding according to plan



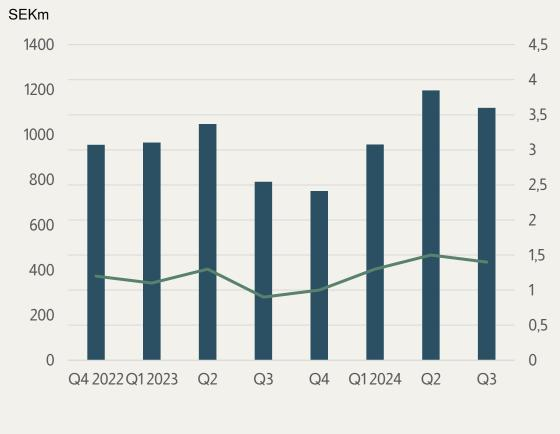
• The ongoing Bäckhammar investments are expected to add SEK 100m to EBITDA with full effect from 2026.



#### NORDICPAPER )

### Strong financial position

- ✓ Net debt increased to SEK 1,120m (792m) impacted by investments in Bäckhammar.
- ✓ Net debt/EBITDA 1.4 (0.9), target <2.5



Net debt, SEKm — Net debt/EBITDA 12 m

### Outlook

The company assesses that

- demand for Nordic Paper products will weaken somewhat in Q4, primarily in Kraft Paper, while average product prices for the group in Q4 will remain unchanged compared to Q3.
- pulpwood prices will continue to increase and market pulp prices to decrease. The net effect of these price movements assessed to be marginal.
- sales volumes in Q4 in Kraft Paper will be negatively impacted by a slow start-up after maintenance stop in Bäckhammar in Q3.





### Q&A

### Summary

- Net sales up 2% to SEK 1,100m (1,077m), highest ever for a third quarter.
- Sales prices increased in the quarter to a level 3% higher than Q3 2023.
- EBITDA at SEK 106m (108m).

The company assesses that

 demand for Nordic Paper products will weaken somewhat in Q4, primarily in Kraft Paper, while average sales prices for the group in Q4 will remain unchanged compared to Q3.

